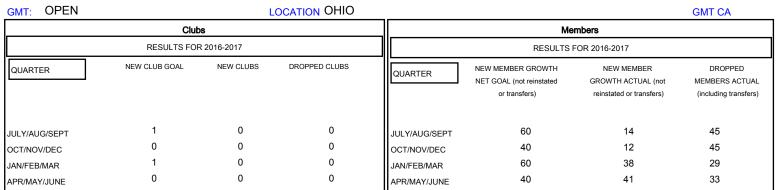
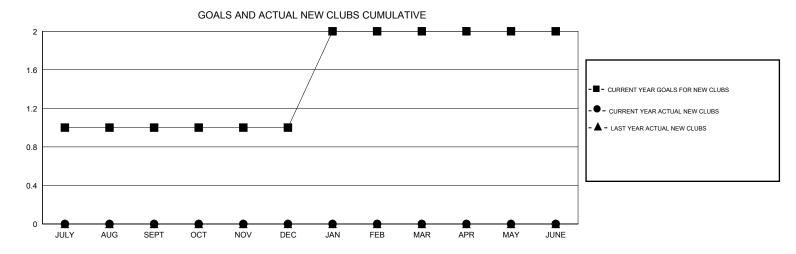


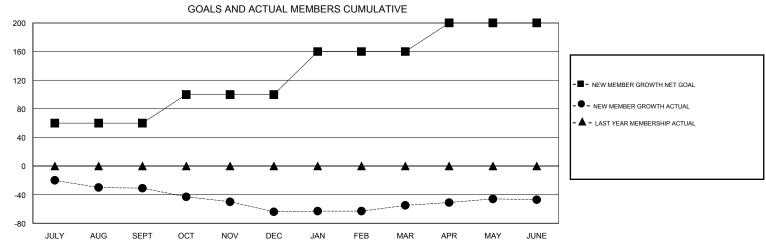
MONTHLY MEMBERSHIP PROGRESS REPORT

District 13 OH2

Results as of: 6/30/2017







DROPPED CLUBS: 0 DROPPED MEMBERS		39 CLUBS OF 55 ADDED 1 OR MORE NEW MEMBERS	GENDER DISTR MALE FEMALE	1,377 (74.72%) 466 (25.28%)	
DECEASED	42	CLICK HERE FOR CUMULATIVE MEMBERSHIP DATA	TOTAL FAMILY UNIT MEMBERS		360
CLUB CANCELLED	0		FAMILY MEMBERS PAYING HALF 1 DUES		404
OTHER	110				184
TOTAL	152				